Pyrodinium bahamense seeding potential in Tampa Bay: Executive Summary

Cary Lopez^a, Christopher G. Smith^b, Marci Marot^b, David Karlen^c, Aliza Karim^{a,d}, and Alina Corcoran^{a,e}

Introduction

The recovery of Old Tampa Bay (OTB) has lagged behind other Tampa Bay segments, in part, due to recurring summer <u>blooms</u> of the toxic dinoflagellate *Pyrodinium bahamense*. *Pyrodinium bahamense* has been documented in Tampa Bay since the 1960's, but persistent blooms of this taxon have only been recently observed. Through routine and event-response monitoring, local agencies including EPCHC and FWC have recorded <u>bloom levels</u> of *P. bahamense* in 14 of the last 17 years with summer blooms now persisting four and a half months, on average.

High biomass blooms of *P. bahamense* can have cascading effects of decreased light, degraded water quality, low dissolved oxygen (hypoxia), and hypoxia-related fish kills. In addition, *P. bahamense* produces saxitoxins, neurotoxins that can accumulate in filter-feeding shellfish, leading to <u>paralytic</u>

shellfish poisoning in humans if contaminated shellfish are consumed¹.

As part of its life cycle (Fig 1), *P. bahamense* produces <u>resting</u> <u>cysts</u>, similar to seeds of higher plants. The immobile, dormant cysts settle to the seafloor, creating a cyst bed, or seed bank, to initiate future blooms. <u>Germination</u> occurs only after <u>dormancy</u> is alleviated and external environmental factors (e.g., oxygen, temperature, and light) initiate excystment. This life cycle strategy is comparable to that of some higher plants, in which seed production and dormancy at the end of the growing season ensure plant survival and continuation of species proliferation the following year ^{2, 3, 4}.

The flux of germinated cysts from seafloor seed banks is a primary driver of bloom initiation in many cyst-forming dinoflagellates^{5, 6}. Measures of cyst abundance in the sediment can be important to define initial location and magnitude of blooms⁷, whereas the timing of dormancy release (i.e., when cysts can germinate given favorable conditions) each year is likely a primary predictor of *when* the bloom will initiate⁸.

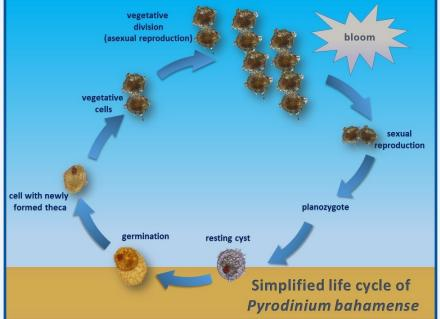


Fig 1. Simplified life cycle of *Pyrodinium bahamense* showing transitions from the resting stage (cysts) to vegetative (dividing) cells to sexual reproduction.

Approach

The overall goal of this project was to characterize seeding potential of cyst beds in OTB. We quantified cyst abundance, germination, and sediment mobility in the upper five centimeters of sediment cores taken seasonally from three sites in OTB between August 2015 and September 2016 (Fig 2), with the premise that buried cysts may serve as an important seeding source, especially in areas of increased sediment mobility. We

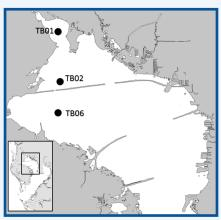


Fig 2. Location of Old Tampa Bay (inset) and coring sites, TB01, TB02, and TB06.

also characterized temporal patterns in cyst dormancy.

The ultimate goal of this and future work is to develop simple indices of germination that can be integrated into existing modeling efforts to improve predictions of bloom initiation.

^a Florida Fish and Wildlife Conservation Commission; ^b U.S. Geological Survey; ^cEnvironmental Protection Commission of Hillsborough County;

^d current institution: University of Oregon; ^e current institution: Sapphire Energy

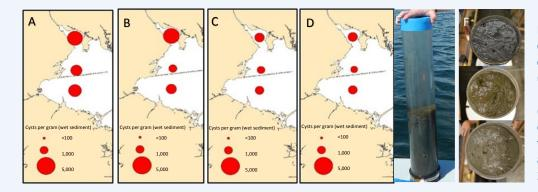


Fig 3. Depth integrated cyst abundance in the top 5 cm at the three coring sites for (A) August 26, 2015, (B) November 4, 2015, (C) February 1, 2016, and (D) April 4, 2016. (E) A sediment push core taken with diver assistance (F) Surface of cores taken at TB01 (top), TB02 (middle), and TB06 (bottom) on November 4, 2015.

Results

Over the sampling period, *P. bahamense* cyst abundance was high (>1000 cysts per gram of wet sediment, Fig. 3) and generally uniform in the upper five centimeters of sediment at all sites.

The percent mud (silt + clay) was highest in Safety Harbor (TB01) cores and decreased down bay. However, there was no significant correlation between cyst abundance and percent mud or mean grain size among the three sites. We did observe significant changes in cyst distribution through time, suggesting that the period preceding bloom season (late winter) is the optimal time to map cyst abundance and distribution.

Cysts collected from both surface and buried sediment in August 2015, November 2015, and in September 2016 were dormant (unable to germinate), indicating cyst beds in the summer and fall had little potential to seed the water column with vegetative cells. These findings are supported by a complementary project that demonstrated summer temperatures induce dormancy and extended cool temperatures alleviate dormancy. Such a strategy may allow the algae to 'overwinter'—in effect, synchronizing the timing of dormancy release to occur in late winter or early spring when conditions in the water column are more favorable for <u>vegetative cell</u> growth. Indeed, we found that by February 2016, cysts collected from the field were beginning to germinate and by April 2016—the time when vegetative cells were first observed in the water column— cysts were germinating at their maximum potential. These results are also consistent with the *P. bahamense* bloom timing in OTB—blooms generally begin by mid-May and end by late-September.

The radionuclide <u>Beryllium-7</u> (⁷Be) occurred at variable depths through space and time, with an overall average depth of 2.3 cm. Because ⁷Be has an atmospheric source and short half-life, detection of ⁷Be in buried sediments suggests vertical reworking of the sediment. For example, observation of ⁷Be in sediment collected from 5 cm during August 2015 suggested that some of that sediment had recently been located at the surface. The mechanisms of vertical sediment reworking (e.g., deposition, bioturbation, sediment resuspension) are likely variable and sitespecific and require further studies to identify. Regardless of mechanism, these results suggest the sub-surface sediment (in addition to surface sediment) may be able to contribute to seeding the water column with *P. bahamense* cells.

Summary of Key Findings

- *P. bahamense* cyst abundance was high throughout the upper five centimeters of sediment in all cores
- P. bahamense cysts displayed a seasonal cycle in dormancy with little to no germination in the summer and fall and peak germination in the spring
- Cyst distributions change over time, so late winter is the optimal time for cyst surveys
- ⁷Be data suggest vertical mobility of sediment, indicating sub-surface cysts can potentially seed blooms

References

- 1. Rein, K. S. and J. Borrone. 1999. Polyketides from dinoflagellates: origins, pharmacology and biosynthesis. Comparative Biochemistry and Physiology B-Biochemistry & Molecular Biology 124(2): 117-131. 2. Geneve, R.L. 2003. Impact of temperature on seed dormancy. Horticulture Science. 38:336-341.
- 3. Finch-Savage, W.E. and G. Leubner-Metzger. 2006. Seed dormancy and the control of germination. New Phytologist. 171:501-253.
- 4. Baskin, C. and J. Baskin. 2014. Seeds: Ecology, biogeography, and evolution of dormancy and germination. Academic Press. San Diego.
- 5. Smayda, T.J., Reynolds, C.S. 2001. Community Assembly in Marine Phytoplankton: Application of Recent Models to Harmful Dinoflagellate Blooms. Journal of Plankton Research 23(5), 447-461.

This work was supported by the Tampa Bay Environmental Restoration Fund, the Florida Fish and Wildlife Conservation Commission (FWC), the United States Geological Survey (USGS), and the Environmental Protection Commission of Hillsborough County (EPCHC). We thank Susan Murasko, Matt Garrett, and Jamie Williams from FWC; Cathryn Wheaton and BJ Reynolds from USGS; and Kevin Campbell from EPCHC for their contributions to sample collection and processing.

^{6.} McGillicuddy, D.J., Anderson, D.M., Lynch, D.R., Townsend, D.W. 2005. Mechanisms regulating large-scale seasonal fluctuations in Alexandrium fundyense populations in the Gulf of Maine: Results from a physical biological model. Deep-Sea Research Part II 52(19-21), 2698- 2714.

^{7.} Stock, C.A., McGillicuddy, D.J., Solow, A.R., Anderson, D.M. 2005. Evaluating hypotheses for the initiation and development of Alexandrium fundyense blooms in the western Gulf of Maine using a coupled physical-b biological model. Deep-Sea Research II, 52(19-21), 2715-2744.

^{8.} Matrai, P., B. Thompson and M. Keller. 2005. Circannual excystment of resting cysts of Alexandrium spp. from eastern Gulf of Maine populations. Deep Sea Research Part II: Topical Studies in Oceanography 52(19-21): 2560-2568.

Glossary

- Bloom An algal bloom is an overgrowth of algae. Harmful algal blooms are blooms that cause harm to humans, animals, or the environment. (go back)
- Bloom levels -- Generally, *P. bahamense* abundance above 5000 cells L⁻¹ is considered a bloom. (go back)
- Beryllium-7 (⁷Be) Beryllium-7 is a naturally occurring radioisotope of beryllium with a half-life of 53.22 days. Because the source of ⁷Be is atmospheric, its presence in sediments indicates that the sediments have been recently deposited (within about 79 days to a year, depending on the initial activity). (go back)
- Dormant/dormancy Dormancy describes a resting cyst that is unable to germinate, even under favorable conditions. It is important to distinguish dormancy from quiescence (a quiescent cyst can germinate if exposed to favorable conditions). (go back)
- Germination Germination is the emergence of a viable algal cell (germling) from a resting cyst. Germination is sometimes used interchangeably with excystment. Germlings develop into vegetative cells. (go back)
- Paralytic shellfish poisoning Paralytic shellfish poisoning, or PSP, is a syndrome in humans caused by consuming shellfish that have accumulated high levels of saxitoxins in their tissues from feeding on toxic algae. Saxitoxins are neurotoxins and symptoms of PSP include numbness, paralysis, and disorientation. (go back)
- Resting Cysts Dinoflagellate resting cysts are an immobile benthic life stage characterized by a thick, resistant cell wall and some required period of dormancy. The ecological function or resting cysts may be genetic recombination, propagation, or dispersal, among others. (go back)
- Vegetative Cells Vegetative cells in this context are the asexually dividing, swimming cells of *P. bahamense*. This life stage is planktonic, or found in the water column. (go back)